



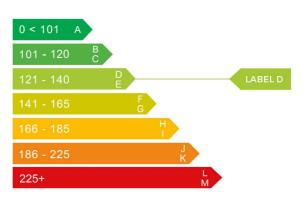


### General information

Make	MAZDA
Model	6 D SPORT NAV PLUS
Colour	Blue
Year of manufacture	2018
Top speed	140 mph
0 - 60 mph	8.6 seconds
Gearbox	6 speed Manual

### Engine & fuel consumption

Power	181 BHP
Max. torque	445 Nm at 2.000 rpm
Engine capacity	2.191 сс
Cylinders	4
Fuel type	Diesel
Consumption city	51.4 mpg
Consumption extra urban	65.7 mpg
Consumption combined	51.4 mpg
CO2 emission	126 g/km
CO2 label	D





Internet history	
Entry 1	
Date	2022-07-20
Pictures	0
Listing price	View report

source: cargurus.co.uk



# MOT history

MOT expiry date	2024-08-15
MOT pass rate	100 %
MOT passed	3
Failed MOT tests	0
Total advice items	5
Total items failed	0

MOT #3	2023-08-07 15:57
MOT test number	555609971898
Result	🗸 Passed
Next expiry date	2024-08-15
Advice Nearside Rear Tyre worn close to legal limit/worn on edge 3mm (5.2.3 (e))	
Minor Offside Front Windscreen wiper blade defective (3.4 (b) (i))	

MOT #2	2022-08-16 10:38
MOT test number	343825057106
Result	✓ Passed

MOT #1		2021-09-29 08:35
MOT test nu	Imber	659282972239
Result		✓ Passed
<b>Advice</b>	ront Brake hydraulic reservoir close to minimum mark (1.1.10 (d) (i))	
<b>Advice</b>	ront Brake pad(s) wearing thin 2mm (1.1.13 (a) (ii))	
<b>Advice</b>	ront Brake disc worn, but not excessively (1.1.14 (a) (i))	



Tax & MOT check

✓ Taxed	✓ MOT
<b>Tax due:</b> 1 August 2024	<b>Expires:</b> 15 August 2024
Tax status	Valid until 1 August
Days left	94
MOT expiry date	15 August 2024
Full MOT history	See MOT history

# Tax calculation

Vehicle class	49
Band	G
First licence fee (12 months)	£ 210,00,-
First licence fee diesel non RDE2 tested (12 months)	£ 255,00,-
Standard rate (12 months)	£ 180,00,-
Standard rate (6 months)	£ 99,00,-
Premium rate (12 months)	£ 570,00,-
Premium rate (6 months)	£ 313,50,-





#### Damage history

Check the damage history for this MAZDA. See if, where and when this MAZDA had damage and the car repair costs. We also check if this MAZDA was scrapped. Download the premium report <u>here</u> for the results.

Damage 1	
Date	FERRE
Category	Lamp
Туре	
Damage 2	AMPLE
Date	A.F.
Category	ante.
Туре	

#### Extra MAZDA salvage check

If this vehicle was seen at a salvage auction we offer: vehicle pictures, salvage location, retail value. Download the premium report <u>here</u> for more information.

More info  $\rightarrow$ 





#### Vehicle valuation

What is this car worth? See the vehicle value of this MAZDA in the premium report. We check: purchase value, age, mileage, MOT history, damages and online sale prices.

Trade retail value	4.11.111
Auction value	4 10.000
Average private trade value	4 =

More info  $\rightarrow$ 





### Owner history

For how long did the current and previous owner(s) have this MAZDA? How many owners did this MAZDA have? Check it in the premium report and see all owner registrations. Download the full report <u>here</u>.

And a second sec	
**********	
********	
*******	
***********	
********	
	More info >
Plate changes	
See in this check if this MAZDA had different number plates.	
Number of plates	,
Carrent registration	
Plate since	
Exercised coupledcoding	
Carrier report atom	
Plate since	





#### Finance check

Check if this MAZDA is financed, has an outstanding loan or finance agreement. If you are purchasing a vehicle it is smart to ensure that any finance that may have been taken out on this MAZDA has been settled.

If not, and you buy this MAZDA then you could lose the money and the car you paid for.

Download the premium report <u>here</u> and check if this MAZDA is financed.

Finance company	
Date of agreement	
Agreement type	
Agreement term	
Agreement number	
Contact info	

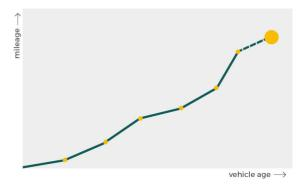
More info  $\rightarrow$ 





## Mileage check

Odometer	In miles
Mileage registrations	5
First mileage registration	2018-09-29
Last registration	2023-08-07
Complete history	<u>See info</u>



Registration #1	2018-09-29	18 mi
Registration #2	2021-09-29	45.468 mi
Registration #3		11.777 esi
Registration #4		11.777 est
Registration #5		11.777 esi


More info >





# Safety ratings

NCAP rating	****
Adult	95%
Children	91%
Pedestrian	66%
Safety systems	73%
Overall rating	84%
Video	<u>see crash video</u>



Dimensions & weight	
Width	1840 mm
Height	1475 mm
Length	4805 mm
Wheel base	2750 mm
Kerb weight	1706 kg
Max. allowed weight	2217 kg
Additional information	
Additional information Fuel tank capacity	62 l
	62 l Direct Injection
Fuel tank capacity	
Fuel tank capacity Fuel delivery	Direct Injection
Fuel tank capacity Fuel delivery Number of doors	Direct Injection 5