

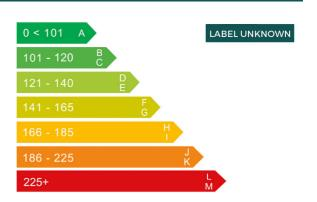




General information	
Make	LAND ROVER
Model	DISCOVERY HSE SD4 AUTO SD4 COMMERCIAL HSE
Colour	-
Year of manufacture	-
Top speed	121 mph
0 - 60 mph	8.3 seconds
Gearbox	8 speed automatic

Engine & fuel consumption

Power	237 BHP
Max. torque	430 Nm at 1.400 rpm
Cylinders	4
Fuel type	Diesel
Consumption combined	2.8 mpg








Internet history

Entry 1	
Date	2022-02-09
Pictures	29
Listing price	<u>View report</u>









source: autotrader.co.uk





Damage history

Check the damage history for this LAND ROVER. See if, where and when this LAND ROVER had damage and the car repair costs. We also check if this LAND ROVER was scrapped. Download the premium report <u>here</u> for the results.

Damage 1	
Date	FE C
Category	 Lamp
Туре	
Damage 2	AMPLE
Date	 4
Category	 AMPLI
Туре	W CON

Extra LAND ROVER salvage check

If this vehicle was seen at a salvage auction we offer: vehicle pictures, salvage location, retail value. Download the premium report <u>here</u> for more information.

More info >





Vehicle valuation

What is this car worth? See the vehicle value of this LAND ROVER in the premium report. We check: purchase value, age, mileage, MOT history, damages and online sale prices.

Trade retail value	4.00.000
Auction value	4 10.000
Average private trade value	4 11 711

More info >





Owner history

For how long did the current and previous owner(s) have this LAND ROVER? How many owners did this LAND ROVER have? Check it in the premium report and see all owner registrations. Download the full report <u>here</u>.

	More info	>
Plate changes		

Number of plates	,
Current registration	
Plate since	
Current registration	
Plate since	1000-25-29
	More info >





Finance check

Check if this LAND ROVER is financed, has an outstanding loan or finance agreement. If you are purchasing a vehicle it is smart to ensure that any finance that may have been taken out on this LAND ROVER has been settled.

If not, and you buy this LAND ROVER then you could lose the money and the car you paid for.


Download the premium report <u>here</u> and check if this LAND ROVER is financed.

Finance company	
Date of agreement	
Agreement type	
Agreement term	
Agreement number	
Contact info	

More info \rightarrow











Safety ratings

NCAP rating	****
Adult	93%
Children	83%
Pedestrian	69%
Safety systems	82%
Overall rating	84%
Video	see crash video



Dimensions & weight	
Width	2000 mm
Height	1888 mm
Length	4956 mm
Wheel base	2923 mm
Kerb weight	2212 kg
Max. allowed weight	2940 kg
Additional information	
Additional information Fuel tank capacity	77
	77 l Direct Injection
Fuel tank capacity	
Fuel tank capacity Fuel delivery	Direct Injection
Fuel tank capacity Fuel delivery Number of doors	Direct Injection 5